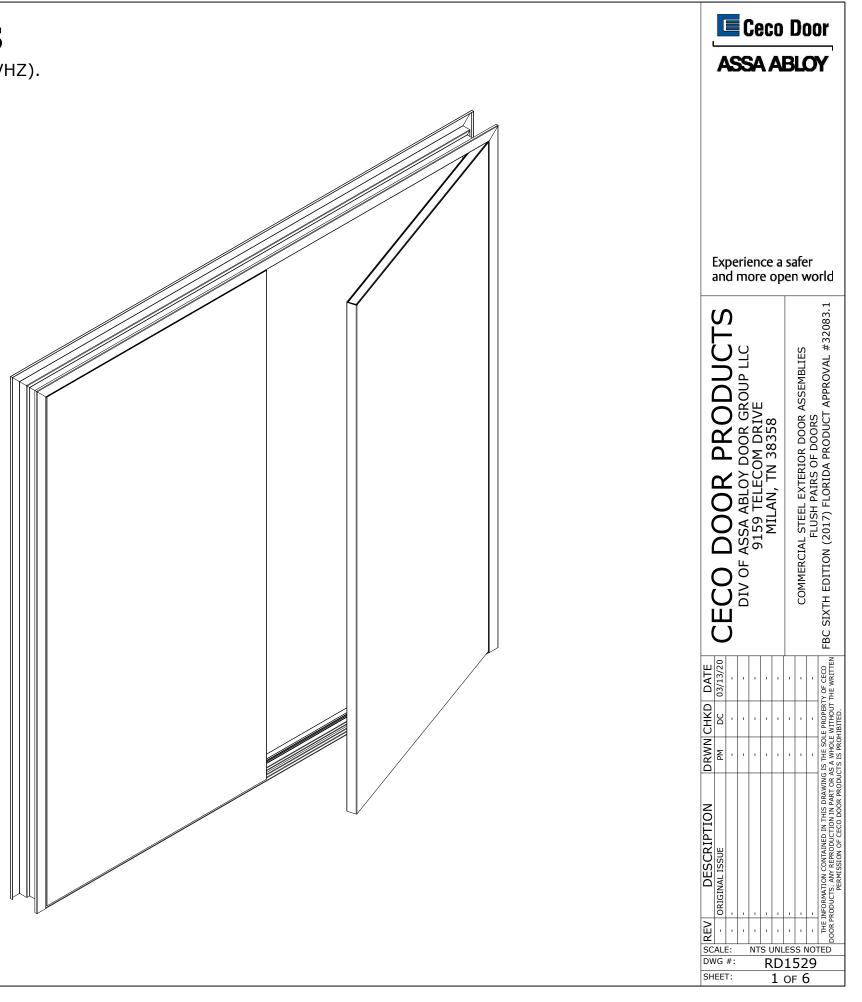
PRODUCT MEETS REQUIREMENTS OF THE HIGH VELOCITY HURRICANE ZONE (HVHZ). LARGE MISSILE IMPACT (LMI) - LEVEL "E"

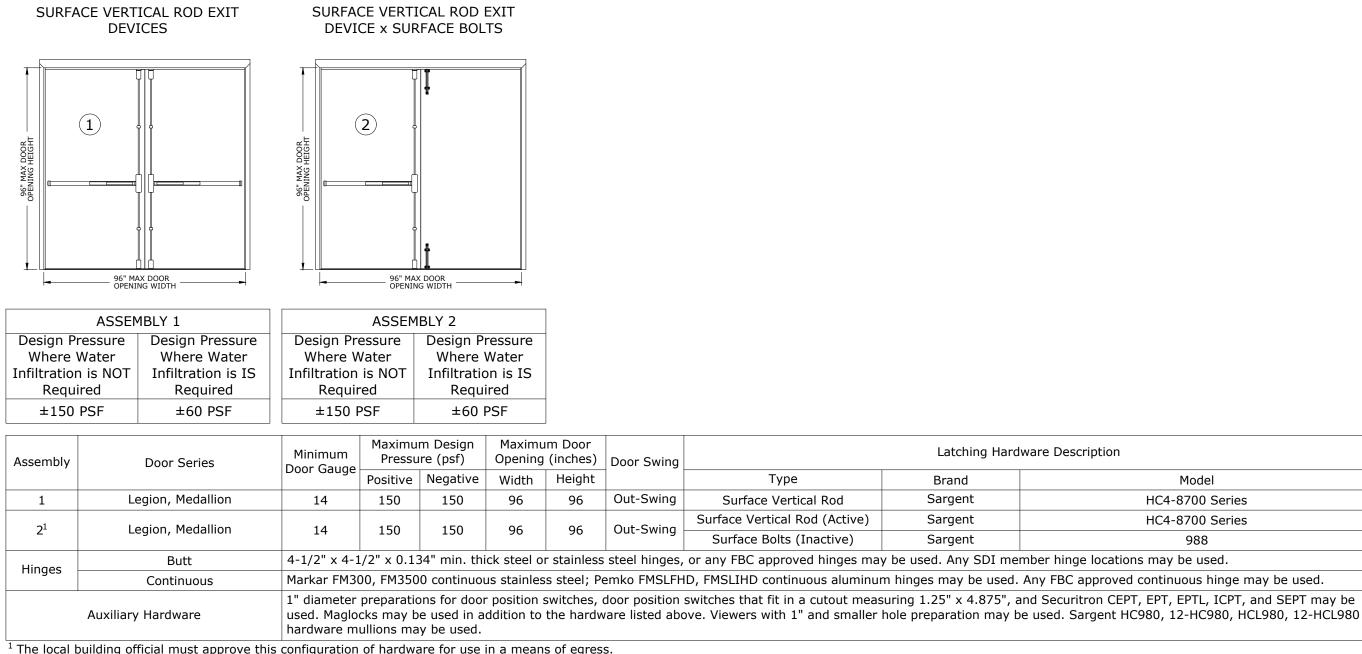
INSTRUCTIONS FOR USING THIS APPROVAL

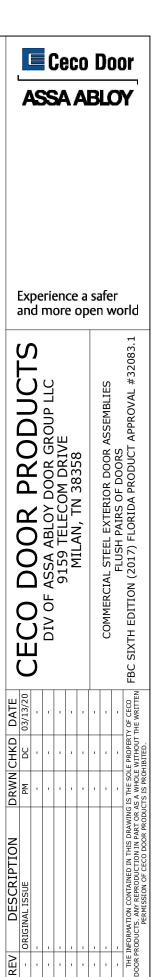
- **STEP 1:** USE THE DOOR ELEVATIONS PROVIDED ON SHEET 2 TO DETERMINE THE APPLICABLE ASSEMBLY NUMBER
- **STEP 2:** MOVE TO THE CHART BELOW THE DOOR ELEVATIONS, ALSO ON SHEET 2, AND LOCATE YOUR ASSEMBLY NUMBER. BY SCANNING HORIZONTALLY THROUGH THE SAME ROW OF YOUR ASSEMBLY NUMBER, YOU WILL BE ABLE TO DETERMINE THE APPROVED DOOR SERIES, MIN. DOOR GAUGE, MAX. DESIGN PRESSURE, MAX DOOR OPENING, SWINGING OPTIONS, AND LATCHING HARDWARE FOR BOTH ACTIVE AND INACTIVE PANELS.
- **STEP 3:** USE SHEET 3 TO DETERMINE YOUR FRAMING PROFILE AND FRAMING CONSTRUCTION OPTIONS
- **STEP 4:** USE THE TABLE(S) ON SHEET 4 TO DETERMINE THE ANCHOR TYPE AND SPACING, BASED ON YOUR PRESSURE AND SUBSTRATE CRITERIA
- **STEP 5:** USE THE DETAILS PROVIDED ON SHEET 5 AND THE ADDITIONAL WEATHERSTRIPPING NOTES ON SHEET 6 TO DETERMINE YOUR WEATHERSTRIPPING OPTIONS

SHEET INDEX	
SHEET #	DESCRIPTION
1	COVER SHEET
2	ASSEMBLY OPTIONS
3	DOOR FRAME OPTIONS
4	DOOR FRAME ANCHORING INFORMATION
5	WATER INFILTRATION DOOR FRAME WEATHER STRIPPING INFORMATION
6	MANUFACTURERS' NOTES



PRODUCTS ILLUSTRATED IN THIS DOCUMENT ARE QUALIFIED FOR LARGE AND SMALL MISSILE IMPACT. LARGE MISSILE IMPACT IS 9 LB 2 X 4 AT 80 FEET PER SECOND OR 895 FT-LBS. (MISSILE LEVEL E) PRODUCT MEETS REQUIREMENTS OF THE HIGH VELOCITY HURRICANE ZONE.





SCALE:

DWG #:

SHEET:

NTS UNLESS NOTED

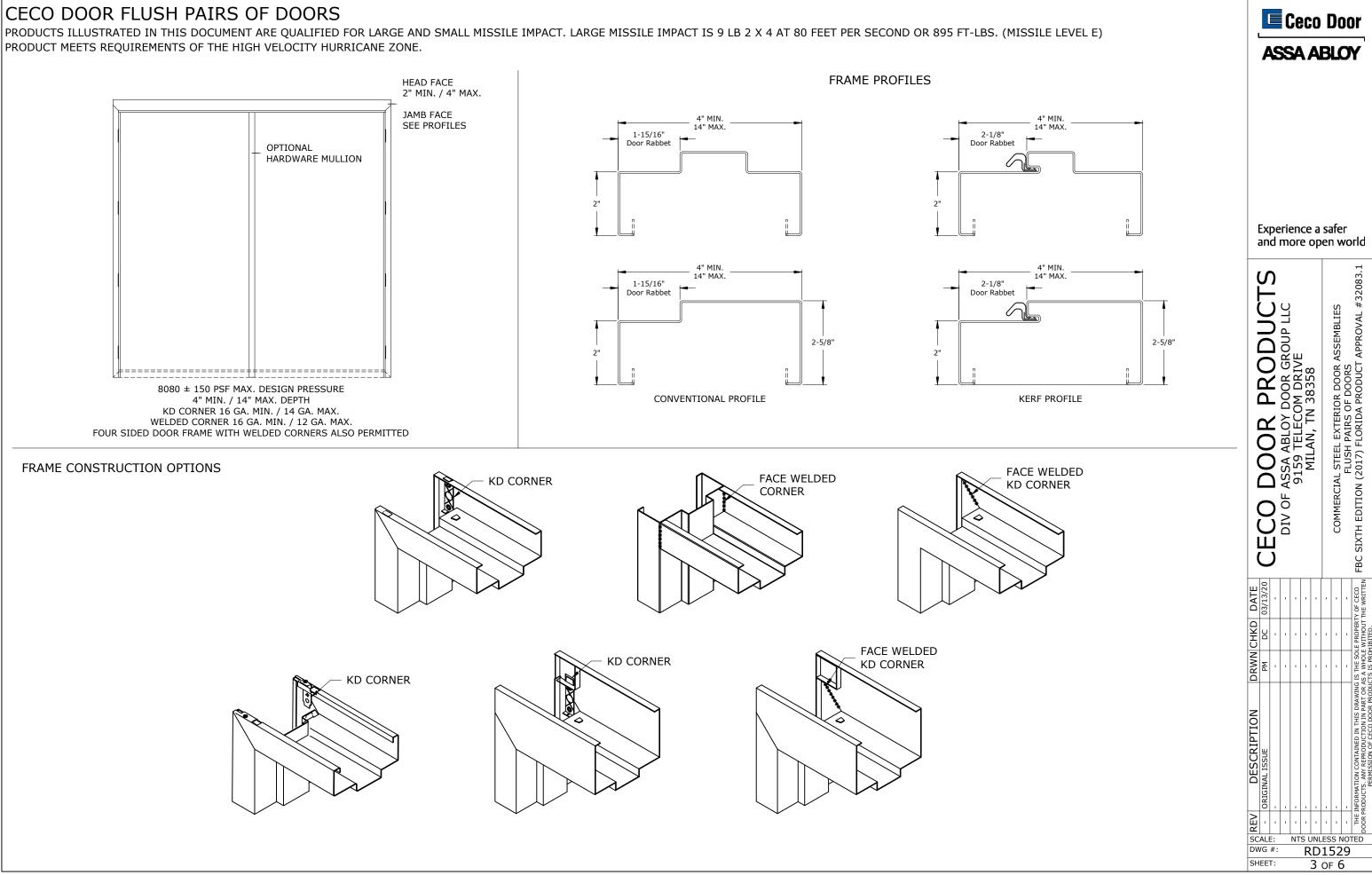
RD1529

2 OF 6

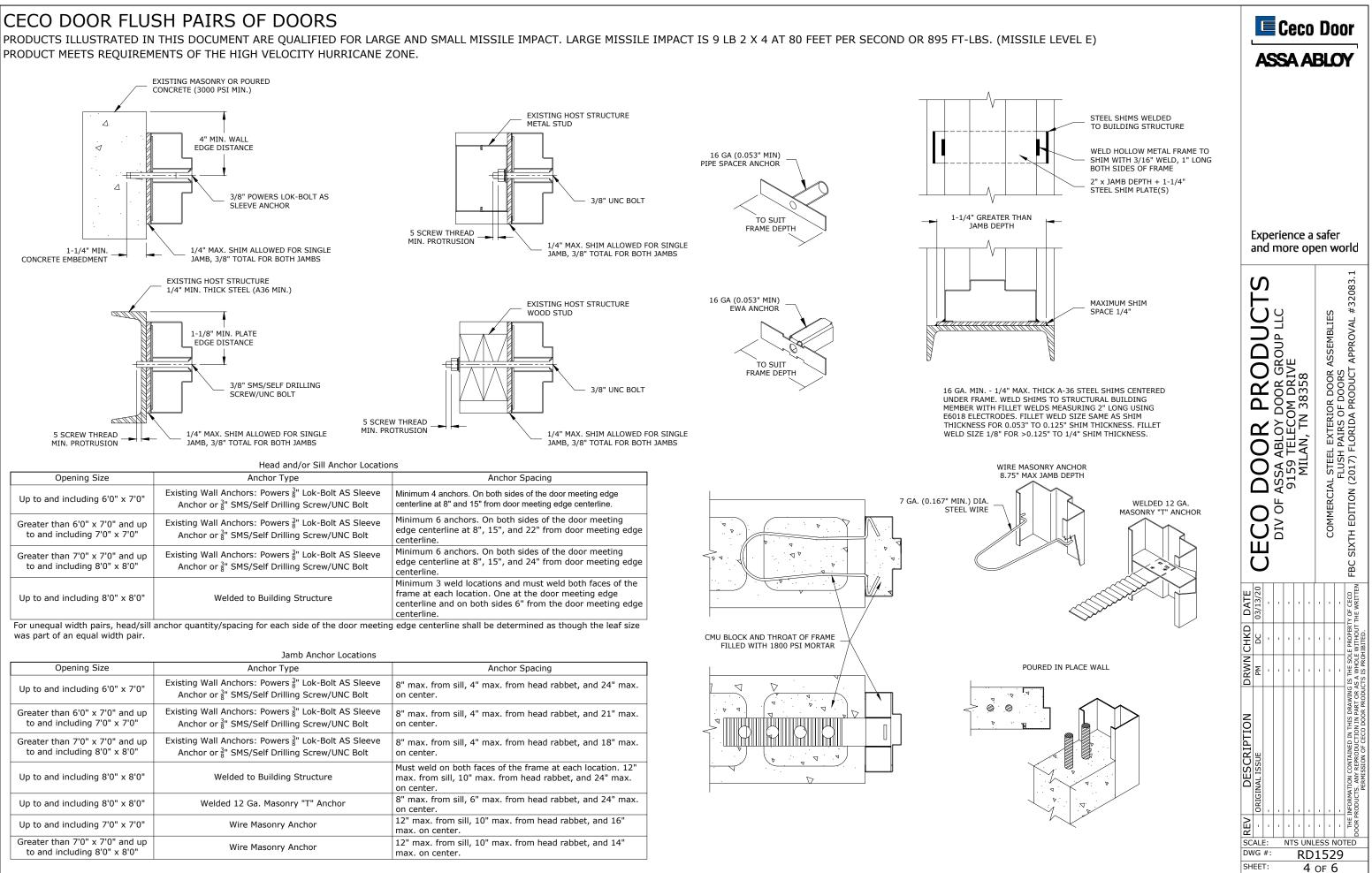
Model HC4-8700 Series HC4-8700 Series

988

PRODUCT MEETS REQUIREMENTS OF THE HIGH VELOCITY HURRICANE ZONE.

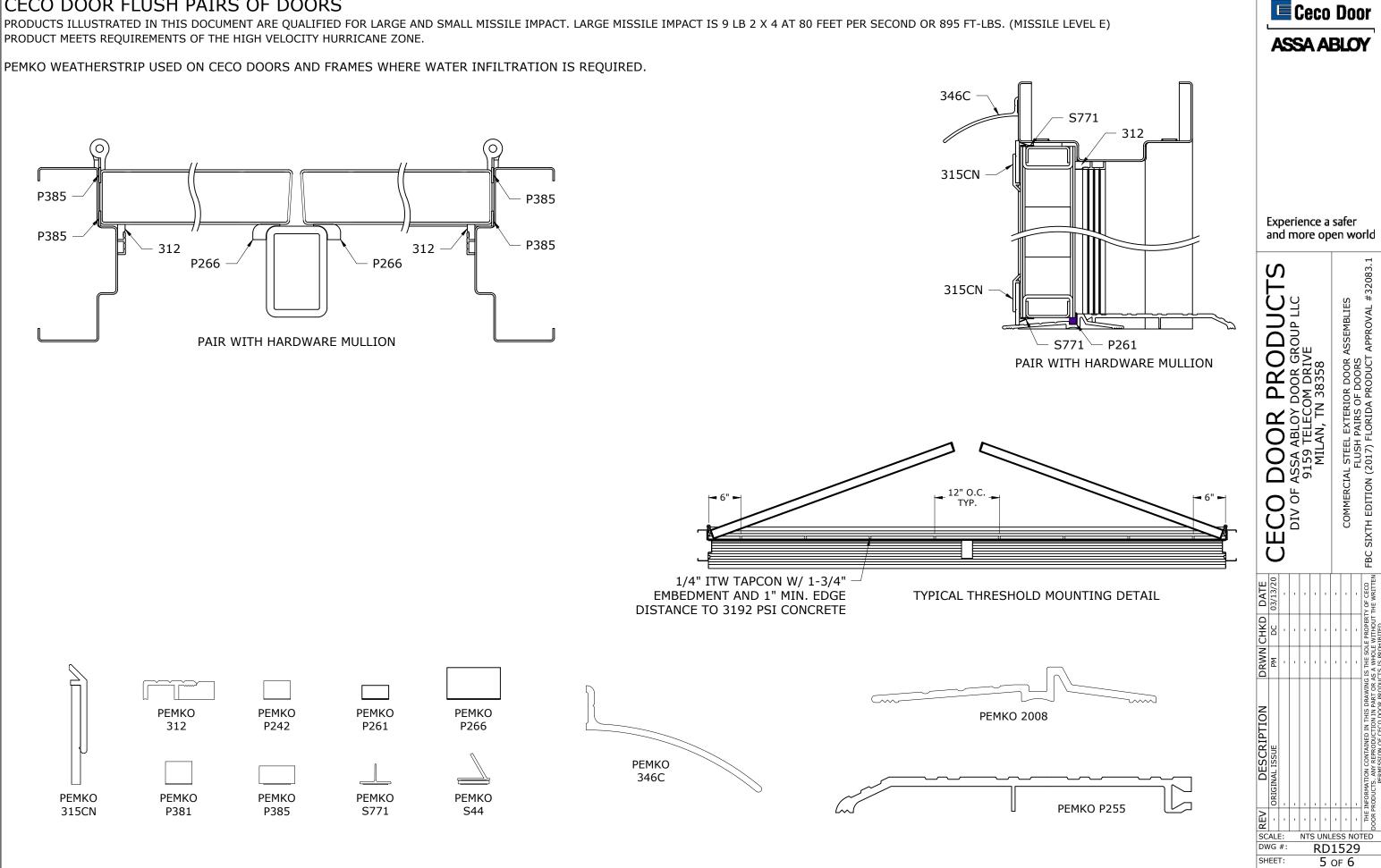


PRODUCT MEETS REQUIREMENTS OF THE HIGH VELOCITY HURRICANE ZONE.



PRODUCT MEETS REQUIREMENTS OF THE HIGH VELOCITY HURRICANE ZONE.

PEMKO WEATHERSTRIP USED ON CECO DOORS AND FRAMES WHERE WATER INFILTRATION IS REQUIRED.





GENERAL NOTES

- 1. THE SYSTEM DESCRIBED HEREIN HAS BEEN DESIGNED AND TESTED IN ACCORDANCE WITH THE FLORIDA BUILDING CODE SIXTH EDITION (2017), FOR USE WITHIN AND OUTSIDE THE HIGH VELOCITY HURRICANE ZONE, PER TAS 201 / 202 / 203 STANDARDS. LARGE MISSILE IMPACT IS QUALIFIED FOR MISSILE LEVEL E.
- 2. NO 33-1/3% INCREASE IN ALLOWABLE STRESS HAS BEEN USED IN THE DESIGN OF THIS SYSTEM.
- 3. POSITIVE AND NEGATIVE DESIGN PRESSURES CALCULATED FOR USE WITH THIS SYSTEM SHALL BE DETERMINED PER SEPARATE ENGINEERING IN ACCORDANCE WITH THE GOVERNING CODE. DESIGN PRESSURE REOUIREMENTS AS DETERMINED IN ACCORDANCE WITH ASCE 7-10 AND OF THE FLORIDA BUILDING CODE SHALL BE LESS THAN OR EQUAL TO THE POSITIVE OR NEGATIVE DESIGN PRESSURE CAPACITY VALUES LISTED HEREIN FOR ANY ASSEMBLY AS SHOWN.
- 4. DESIGN PRESSURES NOTED HEREIN ARE BASED ON MAXIMUM TESTED PRESSURES DIVIDED BY A 1.5 SAFETY FACTOR.
- 5. THE SYSTEM DETAILED HEREIN IS GENERIC AND DOES NOT PROVIDE INFORMATION FOR A SPECIFIC SITE, FOR SITE CONDITIONS DIFFERENT FROM THE CONDITIONS DETAILED HEREIN, A LICENSED ENGINEER OR REGISTERED ARCHITECT SHALL PREPARE SITE SPECIFIC DOCUMENTS FOR USE IN CONJUNCTION WITH THIS DOCUMENT.
- 6. THE ADEQUACY OF THE EXISTING STRUCTURE TO WITHSTAND SUPERIMPOSED LOADS IS OUTSIDE THE SCOPE OF THIS CERTIFICATION AND SHALL BE VERIFIED BY OTHERS. OPTIONAL WOOD BUCKS (BY OTHERS) SHALL BE ANCHORED PROPERLY TO TRANSFER LOADS TO THE EXISTING STRUCTURE.
- 7. ALL ALUMINUM SHALL BE 6063-T6 ALLOY AND TEMPER UNLESS OTHERWISE NOTED.
- 8. ALL COLD ROLLED STEEL SHALL BE A568/A568M AND ALL STAINLESS STEEL SHALL BE ASTM A480/A480M, UNLESS OTHERWISE NOTED.
- 9. HARDWARE SHALL BE INSTALLED PER MANUFACTURERS' INSTRUCTIONS.
- 10. ALL BOLTS AND WASHERS (EXCLUDING INSTALLATION ANCHORS) SHALL BE ZINC COATED STEEL, GALVANIZED STEEL, OR STAINLESS STEEL WITH A MINIMUM TENSILE STRENGTH OF 60 KSI, U.O.N.
- 11. PLASTIC COMPONENTS USED WITHIN THE HVHZ MUST MEET ALL APPLICABLE FIRE/SMOKE/UV PERFORMANCE REQUIREMENTS AS SET FORTH IN THE ABOVE-NOTED BUILDING CODE AND SHALL BE SUBMITTED TO THE AUTHORITY HAVING JURISDICTION FOR REVIEW AS REQUIRED.
- 12. ALL DISSIMILAR MATERIALS SHALL BE PAINTED, PLATED, OR OTHERWISE PROTECTED FROM CORROSION. ALL WOOD SHALL BE PROTECTED FROM EXPOSURE AND FROM CONTACT WITH DISSIMLAR MATERIALS.
- 13. EXCEPT AS EXPRESSLY PROVIDED HEREIN, NO ADDITIONAL CERTIFICATIONS OR AFFIRMATION ARE INTENDED.
- 14. ALTERATIONS, ADDITIONS, HIGHLIGHTING, OR OTHER MARKINGS TO THIS DOCUMENT ARE NOT PERMITTED AND INVALIDATE THIS CERTIFICATION.
- 15. PRODUCT SHALL BE PERMANENTLY LABELED WITH A MINIMUM OF ONE LABEL PER SYSTEM CONTAINING ONE OF THE FOLLOWING:

DOOR:

UL CLASSIFIED LOGO UL ASSIGNED FILE NUMBER (R27575) COMPLIMENTARY CLASSIFICATION (EXTERIOR SWINGING DOOR) IMPACT RATING DESIGN LOAD RATING CLASSIFIED IN ACCORDANCE WITH ASTM E330/E330M, ASTM E1886, ASTM E1996, TAS-201, TAS-202, TAS-203

FRAME:

UL CLASSIFIED LOGO UL ASSIGNED FILE NUMBER (R27576) COMPLIMENTARY CLASSIFICATION (DOOR FRAME) IMPACT RATING DESIGN LOAD RATING CLASSIFIED IN ACCORDANCE WITH ASTM E330/E330M, ASTM E1886, ASTM E1996, TAS-201, TAS-202, TAS-203

ADDITIONAL FRAME INFORMATION

- 1. BUILDING WALLS MUST BE DESIGNED TO SUPPORT AND SUSTAIN LOADS DEVELOPED BY THE DOOR AND FRAME ASSEMBLY AND TRANSFER LOADS TO THE BUILDING STRUCTURE.
- 2. ROUGH OPENING MATERIAL, BY OTHERS, MUST BE INSTALLED PROPERLY TO TRANSFER LOADS TO THE BUILDING STRUCTURE.
- 3. ANCHORING OR LOADING CONDITIONS NOT SHOWN IN THESE DETAILS ARE NOT PART OF THIS APPROVAL.
- 4. ANCHOR EMBEDMENT TO BASE MATERIAL SHALL BE BEYOND WALL DRESSING OR STUCCO.
- 5. WOOD DENSITY, G = 0.55.
- ANCHORS SHALL BE AS LISTED AND SPACED AS SHOWN IN THE TABLE FOR EACH GROUP OF PRODUCTS. 6.
- 7. SUBSTITUTION OF COMPONENTS MUST BE IN COMPLIANCE WITH THE CURRENT FLORIDA BUILDING CODE.
- 8. IT IS RECOMMENDED THAT THE GAUGE OF THE FRAME BE EQUAL TO OR GREATER THAN THAT OF THE DOOR.

ADDITIONAL WEATHERSTRIPPING INFORMATION

WHERE WATER INFILTRATION IS NOT REQUIRED, THE FOLLOWING PEMKO WEATHERSTRIP MAY BE USED.

PERIMETER SEALS:

18041NB, 18061NB, 18062NB, 18100NB, 18137NB, 18175NB, 18250NB, 18400NB, 18950NB, 283200NB, 285PK, 285R, 2891PK, 2891S, 2891V, 2892V, 2893V, 2902V, 2903V, 290PK, 290S, 290V, 293100NB, 29310NB, 29310P, 29310PK, 29310S, 29310V, 29313PK, 29324NB, 29326NB, 29344NB, 29346NB, 29366NB, 294V, 296PK, 296R, 296S, 297PK, 297S, 297V, 303PK, 303S, 303V, 305R, 305S, 306Q, 306V, 309P, 312R, 315BR, 315CN, 315SSR, 316PK, 316S, 316V, 319N, 319R, 319S, 321N, 322N, 322PK, 322SN, 322SPK, 329N, 330ES, 330V, 332R, 332S, 332SSR, 3452NB, 345NB, 35041NB, 35061NB, 350PK, 350R, 350SPK, 350SR, 368N, 375R, 379PK, 379R, 379S, 45041NB, 45061NB, 45062NB, 45100NB, 45137NB, 45175NB, 45250NB, 45400NB, 5041NB, 5061NB, 90062NB, 90100NB, 90137NB, AM44, AM88, P242, P261, P266, P381, P385 PF114, PK33, PK52, PK55, Q102, Q103, Q106, Q107, Q108, S104, S105, S109, S44, S442, S52, S77, S771x6, S773, S776, S88, S99

ASTRAGAL/MEETING STILES:

18041NB, 18061NB, 18062NB, 293100V, 29310P, 29310PK, 29310S, 29310V, 29313PK, 29324NB, 29326NB, 297PK, 297S, 297V, 303PK, 303S, 303V, 305N, 316PK, 316S, 316V, 332N, 351N, 351P, 351PK, 351S, 351V, 352, 355PK, 355S, 357, 3572, 3692PK, 369P, 369PK, 369S, 369V, 5041NB, 5061NB, S771, S772

THRESHOLDS:

2005, 2008, 2705 T, 2715, 2716, P255

Ceco Door ASSA ABLOY Experience a safer and more open world #32083.1 ഗ C ASSEMBLIES APPROVAL OUP \Box OR DOOR / DF DOORS PRODUCT PRC DOOR G DOOR G 38358 EXTERIOR H PAIRS OF FLORIDA F Ę $\boldsymbol{\mathcal{A}}$ ABLC TELE LAN, $\overline{\mathsf{O}}$ STEEL FLUSH SIXTH EDITION (2017) Õ MIL MIL Δ 52 COMMERCIAL Ю O Ш () FBC CECO WRITTEN DATE 13/1.3/20 E PROPERTY OF WITHOUT THE V DRAWING IS THE SOL DRWN PM CRIPTION CONTAINED IN THIS REPRODUCTION IN AN ON Ľ | | | | | | | 불병 SCALE: NTS UNLESS NOTED DWG # RD1529 SHEET: 6 OF 6